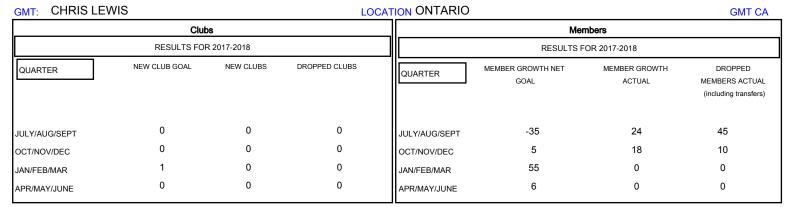
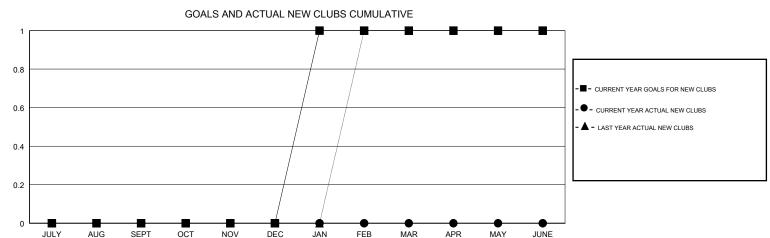


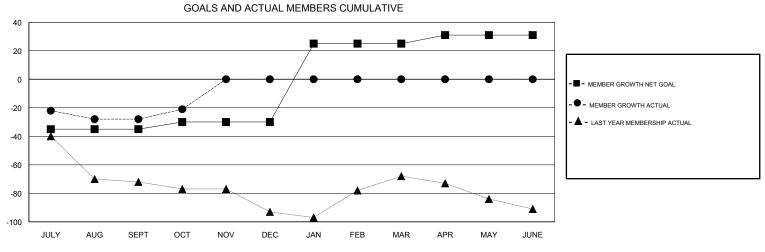
MONTHLY MEMBERSHIP PROGRESS REPORT

District A 15

Results as of: 10/31/2017







DROPPED CLUBS: 0		14 CLUBS OF 59 ADDED 1 OR MORE NEW MEMBERS	GENDER DISTRIBUTION MALE 1,090 (74.71%) FEMALE 369 (25.29%)	
DROPPED MEMBERS			Women Percentage Fiscal Year Goal: 2	28%
DECEASED	7	CLICK HERE FOR CUMULATIVE MEMBERSHIP DATA	TOTAL FAMILY UNIT MEMBERS	168
CLUB CANCELLED	0		FAMILY MEMBERS PAYING HALF 8:	
OTHER	48			
TOTAL	55			